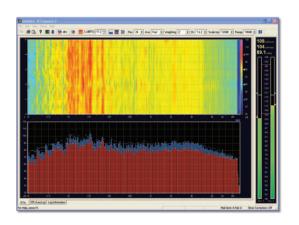
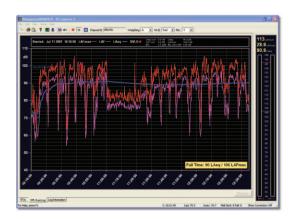

# WaveCapture a Bävholm/ Grenander Mission







Live-Capture and WaveCapture and their logos, are trademarks of GSW and 7dbm Electronics AB, Sweden.

Copyright 2006 GSW and 7dbm Electronics AB. All rights reserved. This product is protected by Swedish and International copyright and other intellectual property laws and international treaties. Unauthorized use distribution or duplication of this product is strictly prohibited.

#### Contact

GSW Johny Grenander johny@wavecapture.com +46 31 49 77 42 7dBmore Dan Bävholm db@7dbmore.com +46 31 93 39 85

### The WaveCapture team proudly presents

## RT-Capture 2

RT-Capture is a Real Time Analyzer (RTA) combined with an SPL-meter (Sound Pressure Level). RT-Capture uses a standard PC-soundcard and supports measurements from two microphones.

RT-capture records a log-file with SPL-data (such as Leq, Lamax, Lamin) and make compressed sound recordings for self-governance of sound levels. The log-file can be watched graphically and audio can be played back from a cursor point in the graph. The SPL-measurement is validated to the IEC 61672 standard and other international standards.

Protocol according to several national standards can be printed. A scheduler can be set to email the log-file during logging.

#### **KEY Features:**

- RT-Capture uses a stereo soundcard and supports 2-channel measurements
- Built-in microphone calibration nd frequency compensation
- All settings can be passwordprotected and can be saved to a User-preferences file
- SPL metering according to IEC 61672 standard
- Built-in weighting filters: A, C, AU and Z (flat)
- Selectable time response;
   Slow (1s) / Fast (0.125s)
- Instantaneous SPL Metering (RMS and Peak)
- Six different Equivalent Continuous SPL, Leq, are calculated simultaneously; Continuous, Current, Short time (User time), Remaining, Period and Running Leg
- All SPL data is event-logged and can be recorded to a log-file along with additional information
- Records compressed audio-files for verification, OGG file format
- · Logging can be started by a scheduler

- · Automatic filename generation
- · SPL log-file can be printed in selected time period
- SPL log-file can be exported as tabseparated text format
- · SPL log-file can be emailed periodically

#### **RTA Features:**

- Dual-channel real time spectrum analyzer and running Sonogram simultaneously in the same window
- · 1/1 to 1/24 octave resolution RTA
- Real time spectrum analysis display of both inputs (individually, overlaid or RMS-sum)
- A novel Dynamic Difference RTA shows the power transfer function between the channels
- · Staircase or Bar Graph display modes
- Selectable IEC or Scientific frequency scales
- · -100 to 200 dB magnitude scaling
- · Built-in, synchronised noise generator

#### **SPL Display Features:**

- User definable selection of display quantities
- One dedicated Leq value has user selectable time period (10s – 1h)
- "User Leq" is useful to verify sound level adjustments
- "Remaining Leq" gives a guide to how much there is left to reach a target Leq after the performance period
- Peak quantities like LCpeak, LCpeakhold, LAFmax and LAFMax-hold can be displayed simultaneously
- Continuous and periodic Peak
   Counter: Counts if the peak quantities are above the limit

#### **Requirements:**

- PC with Windows 2000 SP4 or XP or Vista
- Soundcard with 2 inputs and 2 outputs, full duplex
- Omni directional measurement microphone and pre-amp